

Transportation Penny Advisory Committee Meeting

Monday, August 30, 2021 at 5:30 PM Via Zoom and on Richland County YouTube

Streamed on the Richland County YouTube Channel Meeting Agenda

1. Call to Order Mr. John P. Epting

2. Public Comments Mr. John P. Epting

3. Office of Small Business Opportunities (Page 2-9) GCS/OSBO

4. Transportation Program (Pages 10-12)

Ms. Allison Steele

5. The Comet Program (Page 13-18)

Mr. Eric Harris

6. Other Business

- Next scheduled meeting: September 27, 2021
- TPAC Membership Update
- 7. Adjournment Mr. John P. Epting



Transportation Penny Advisory Committee Report

OSBO Manager's Report

August 24, 2021

1. Executive Summary:

This report is submitted pursuant to Ordinance (s) 049-13HR and 058-16HR to ensure that the OSBO team provides support to the County to ensure that the SLBE has equal opportunity to participate in County contracts for all six (6) Industry Categories.

Primary Industry Category											
Construction	Professional	Non-Professional	Engineering Services	Architectural	Wholesale						
Services	Services	Services		Services	Operations						

2. Purpose:

The purpose of this report is to manage the ongoing requirements of the Ordinance(s), and ensuring payment to contracted SLBEs.

3. Office of the Small Business Opportunity Cross Functional Team

Team Matrix										
Name	Department	Title								
Christine Keefer	GCS	Director of GCS								
Vacant	Transportation	Director of Transportation								
Bryant Davis	GCS	Asst. Director of GCS								
Erica Wade	OSBO	Manager of OSBO								
Pam Green	OSBO	Assistant Manager of OSBO								
Michelle Rosenthal	OSBO	Business Development Coordinator								
Annjanette Dunbar	OSBO	Project Coordinator								
Jennifer Wladischkin	Procurement	Manager of Procurement								
Yolanda Davis	Procurement	Contract Specialist								
Allison Steele	Transportation	Deputy Director								
Alicia Aull	Transportation	Senior Accountant								
Nathaniel Miller	Transportation	Contract & Budget Manager								

4. Goal Setting Committee (GSC)

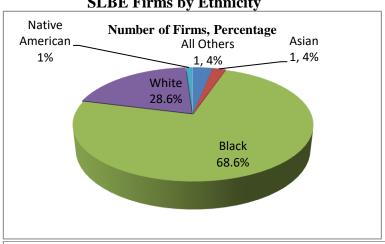
Team Matrix									
Name	Department	Title							
Erica Wade	OSBO	Manager of OSBO							
Project Managers	Transportation	Project Manager							
Michelle Rosenthal	OSBO	Business Development Coordinator							
Margaret Jones	OSBO	Certification & Compliance Specialist							
Jennifer Wladischkin	Procurement	Manager of Procurement							
Vacant	Transportation	Estimator							

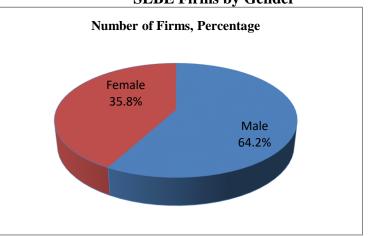
5. Analysis:



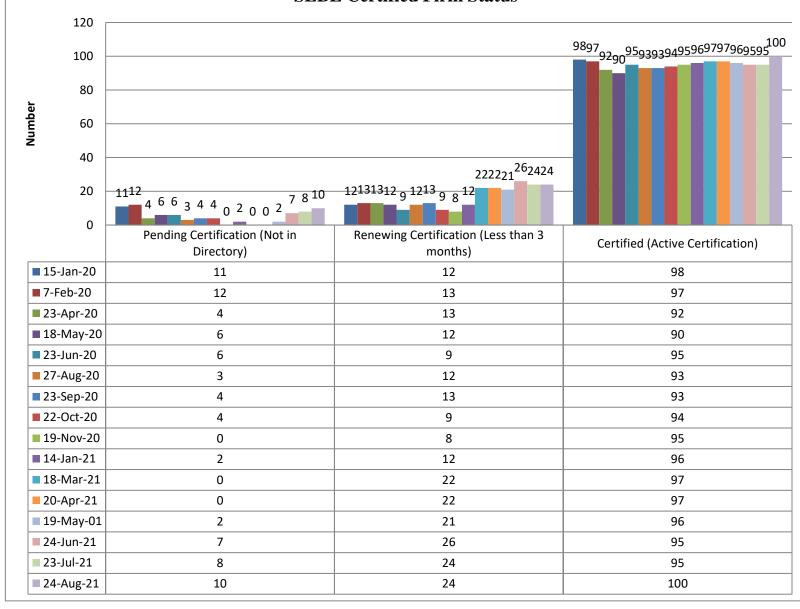
SLBE Firms by Ethnicity

SLBE Firms by Gender





SLBE Certified Firm Status



SLBE GOAL PARTICIPATION UPDATE 2018-2021

Project Name	Sheltered Market	SLBE Goal	DATE
TRANSPORTATION PROJECTS			
2017 Dirt Roads Package H	No	4.05%	February 6, 2018
2017 Dirt Roads Package G	Yes	4.98%	February 22, 2018
Sidewalk Package S-8	Yes	100%	April 19, 2018
Pedestrian Improvements at Intersections	No	12%	July 3, 2018
2018 Sidewalks – Koon Rd. & Farmview St.	Yes	100%	July 18, 2018
2016 PDT Sidewalks-Clemson Road	Yes	100%	October 2, 2018
2018 Richland County Dirt Roads Package I	No	5.95%	October 19, 2018
SERN NIP	No	17.3%	November 15, 2018
2018 Richland County Dirt Roads Project 7 Road Group	No	11%	December 31, 2018
Sidewalks S-13	No	25%	January 17, 2019
Sidewalk Package S-11	No	22%	January 28, 2019
North Springs and Harrington Intersection Improvements	No	15%	March 13, 2019
Atlas Road Widening Project	No	14%	April 4, 2019
Lakeside Subdivision (Incl. Sienna Dr.) Resurfacing	No	3%	August 1, 2019
Decker Woodfield NIP-Faraway Drive Sidewalk	No	25%	September 15, 2020
Green Street Phase II	No	8.1%	September 18, 2019
Sidewalk S-12	No	19%	September 24, 2019
2019 Richland County Dirt Road Package K	No	23%	October 17, 2019
Dirt Road Paving Package L	No	24%	June 18, 2021
Bull Street & Elmwood Ave. Intersection Improvement	No	18%	May 24, 2021
DIDI IC WODYC			
PUBLIC WORKS			
Lakeside at Ballentine Resurfacing (Non-Transportation)	No	3%	August 1, 2019
Knollwood and Planters Drainage Improvement	Yes	100%	January 21, 2020
Miles Rd/3Bears Road Intersection Resurfacing	No	18%	February 27, 2020
Riverwalk Way and Stockland Road Resurfacing	No	34%	February 28, 2020
Wildewood Subdivision Selected Roadways	No	3%	May 18, 2020
Kneece Road Sidewalk	No	23%	January 7, 2021
Summit Parkway Resurfacing	No	9%	April 27, 2021
Summit Ridge Road Resurfacing	No	9%	April 27, 2021

Total Certified SLBE's by Industry https://rcgov.gob2g.com/FrontEnd/searchcertifieddirectory.asp

Industry	Total Numbers
Architectural & Engineering Services	9
Construction Services	39
Non-Professional	11
Professional	33
Wholesale	8

6. Department Outlook:

- i. OSBO is reestablishing our collaboration efforts with our business and community partners and members of Richland County Council.
- ii. The Office has set a goal of expanding our SLBE Certification list by 60. Especially in specialty categories highly utilized at Richland County.
- iii. OSBO will continue to work with all county departments encouraging the utilization of our SLBEs.
- iv. OSBO is seeking ways to identify and increase contracting opportunities not just with Richland County Government, but also with our partners.
- v. OSBO is continuously setting SLBE utilization goals on a contract-by-contract basis on Richland County projects to include Transportation projects.
- vi. OSBO is in the process of upgrading our Business Development area. We will offer 1:1 business coaching and counseling services, access to capital coaching, business plan development, marketing coaching and assistance with various certification processes.
- vii.OSBO will continue to offer technical trainings and workshops for our small business community. OSBO is reviewing and updating the current SOPs, Policy and Procedure Manuals and the Ordinances.

Business Development

- i. OSBO Website Highlights
- ii. Highlighted Article
 - Featured Story
 - EJW Cole Realty, LLC
 - A&A Financial Elevation, LLC
- iii. Participated in the Transportation Cross functional, Jul 14
- iv. Manage and coordinate workshops and events
 - Upcoming workshop (August 2021) will focus on providing information to our internal departments about OSBO, and encouraging them to utilize our SLBEs as they make their purchases in the upcoming FY21/22.
 - Working with our partners on collaborative efforts for our technical workshops and trainings.
- v. Met with OSBO partners to include, SBDC, SCDOT, CAE Metropolitan Airport, Commerce, City of Columbia, Economic Development, and Columbia Chamber to revisit our partnerships to determine best course of actions to grow our SLBE certification list. Also to partner on workshops and trainings.
- vi. Participated in Councilwoman Gretchen Barron, Rezoning for Barbara Drive, Town Hall meeting by greeting residents and monitoring sign-in table, Aug 10
- vii. Participated in GCS/OSBO Annual Professional Development Retreat, Jul 13
- viii. OSBO launched its certification campaign, June 2021. An OSBO Introductory letter was sent to approximately 9700 businesses registered in Richland County. As a result:
 - As of date, 13 new SLBE applications have been received
 - Inquiries in reference to small business assistance have increased.
- ix. Created OSBO Small Business Resource Guide.

2021 Office of Small Business Opportunity Business Academy

		No.
Title of Workshop/Event	Date	Attended
Funding Opportunities for 2021- Are You Ready	Jan 28	203
Let's Talk Procurement Opportunities. Securing Your Slice of the Pie	Mar 11	63
The WWH (Why, When, and How) of Financial Planning	May 26	20
Save My Business, 2021 Crisis Preparedness Summit	Sep 8	

(Schedule subject to change)

• Certification and Compliance Report July 2021 Report

- i. Received two (2) new SLBE Certification Applications
- ii. Completed two (2) renewals.
- iii. Conducted (3) Site Visit for Certification
- iv. Conducted a site visit on the Green Street Project.
- v. Contacted and sent renewal (24 pending) notices to SLBEs
- vi. Participated in Transportation Cross-functional Staff Meeting
- vii. Posted multiple prime payments in B2G
- viii. Built and posted multiply prime contacts in B2G
- ix. Conducted a site visit on the Clemson Road Project.
- x. Scheduled five (5) sit visit for July 26- August 10
- xi. Transportation Meeting (SLBE)
- xii. Transportation (Project Managers)
- xiii. Transportation Meeting (Assistant Director of Transportation and Transportation Contract Manager) July 13

August 2021 Report

- i. Received two new SLBE Certification Applications
- ii. Completed one (1) Renewal
- iii. Conducted two (2) Site Visit for Certification
- iv. Posted multiple prime payments in B2G
- v. Contacted and sent renewal (22 pending) notices for SLBEs
- vi. Participated in Clemson Sidewalk project meeting August 23
- vii. Participated in meeting for Green Street project meeting August 18
- viii. Participated in Clemson Road Sidewalk project meeting August 9
- ix. Participated in Green Street project meeting August 2
- x. Participated in Project Manager Meeting on August 24
- xi. Met with Project Manager on August 20
- xii. Met with Project Manage on August 11

Program Development Coordinator

- i. Worked on various tasks for the "Save My Business" Summit to be held in September 8, 2021
- ii. Assisted in reconciling/posting multiple prime contractor's payments in B2G.
- iii. Disseminated OSBO Newsletter to 9700 Richland County Businesses, July 2021. The newsletter has brought more awareness to OSBO and our SLBE program. Our SLBE certification program inquiry has increased.
- iv. In the process of establishing an SLBE Business Connect Internship Pilot Program. The Internship program will connect industry college students with current certified SLBEs and our partners.
- v. Created handbook and designed pamphlet for OSBO Internship Program
- vi. Provided resources to multiple SLBE and those completing applications
- vii. Monitor and respond to daily emails and voicemails

Transportation Update- August 30, 2021

General Information

Committee\Council Approvals

Upcoming Committee\Council Items

- Dirt Road Package L Construction Award Committee on September 28th
- Pineview Rd. Widening Service Order Committee on September 28th (dependent on final fee negotiation)

Pre-Construction Update

- Atlas Rd. Widening SCDOT has provided comments back on the descoped plans for this project (Phase
 1). The OET is working to address these comments.
- <u>Bull\Elmwood Intersection</u> Final Utility Coordination is wrapping up. It is anticipated that this project will be advertised this fall.
- <u>Garners Ferry\Harmon Intersection</u> Final Utility Coordination is wrapping up. It is anticipated that this project will be advertised this fall.
- <u>Lower Richland Blvd. Widening</u> The OET was asked to update the traffic study for this project due to the recent construction of a new gas station at the intersection with Garners Ferry Rd. They have updated the study, and staff is in the process of reviewing the recommendations based on the revised study.
- <u>Pineview Rd. Widening</u> The OET has submitted a fee proposal to finalize the design of this project. Staff is in the process of reviewing and setting up a fee negotiation meeting with the OET.
- Shop Rd. Widening Council has approved for this project to be taken back to its original scope to widen the road to 5 lanes. Staff has met with the OET to go over the rescope of this project. In order to continue with design, staff has scheduled a meeting with SCDOT on August 31 to discuss a path forward on the drainage issues near the intersection with George Rogers Blvd.
- <u>Spears Creek Church Road Widening</u>- A Public Input Meeting has been tentatively scheduled for October 14th at Pontiac Elementary School.
- Three Rivers\Saluda River Greenway Ph. 2 The River Alliance has reached out to the department to discuss funding options to complete phase 2 of this project, which would include extending the greenway under the interstate and installing a bridge across the Saluda River. The Boyd family has expressed interest in donating funds to construct the bridge.

Construction Update

- Innovista Phase II- Approximately 40% complete. Substantial completion estimated for May 2022.
- North Main Street Approximately 96% complete

- <u>Three Rivers Greenway</u> Temporary permission from CSX to enter their property to construct Phase 1B has been obtained. This construction will begin once the river recedes enough to install the coffer dam.
- <u>Dirt Road Package K</u>- Approximately 40% complete
- Resurfacing Package R- Anticipated start date is mid-September.
- Clemson Rd. Ph. 1 Sidewalk Construction began mid-July and is approximately 13% complete.
- Old Garners Ferry Rd TIP 2 Anticipated start date is mid-September.

Open Solicitations:

Upcoming Solicitations:

• Alpine Road Sidewalk- Fall 2021

Percival Road Sidewalk: Fall 2021

• Sunset Drive Sidewalk: Fall 2021

Atlas Road Widening Phase 1: Fall 2021

• Garners Ferry\Harmon Intersection: Fall 2021

• Bull\Elmwood Intersection: Fall 2021

• Blythewood Widening: Winter 2021

Dirt Road Package M: Fall 2021

August 2021	RE	FERENDUM		CURRENT		TSIDE FUNDING/	١	/ARIANCE	EX	PENDED TO	*PHASE
				ESTIMATE	IXE.	IMBORSEMENTS				DATE	
Report Ending 8/23/2021											
WIDENINGS											
Hardscrabble Road Widening	\$	29,860,800	\$	28,441,312	\$	- :	\$	1,419,488	\$	28,441,312	CO
Clemson Road Widening	\$	23.400.000		13.031.007	\$		\$	11.348.993	\$	14.245.819	CO
Leesburg Road Widening	\$	4,000,000	•	4,000,000	\$,	\$	- 11,010,000	\$	- 11,2 10,010	SCDOT
North Main Street Widening (includes \$5.4M Intersection)	\$		\$	53.686.258	\$		\$	10,913,742	\$	62,735,576	CO
Bluff Road Widening Phase 2	\$		\$	3.500.000	\$	-,,	\$	(1.700.000)		9.724.498	Design
Bluff Road Area Improvements	\$	16.700.000		9.724.498			\$	6,975,502	\$	1.612.671	Design
Shop Road Widening	\$	33,100,000	_	32,000,000	\$		\$	1,100,000	\$	3,042,156	RW
Atlas Road Widening	\$		\$	36.300.000	\$		\$	(18.700.000)		369.443	RW
Pineview Road Area Improvements	\$	18,200,000	Ψ	\$8,000,000	\$		\$	10,200,000	\$	3,921,046	Design
Blythewood Road Widening (Syrup Mill Road to I-77)	\$		\$	13.208.127	\$		\$	(5,208,127)		2.395.285	RW
Broad River Road Widening	\$	29,000,000	•	30,000,000	\$	- :	Τ	(1,000,000)		1,536,223	Design
Spears Creek Church Road Widening	\$	26.600.000	_	\$20,000,000	\$		\$	6.600.000	\$	429.217	Design
Lower Richland Boulevard Widening **	Ψ	\$6,216,217	\$	5.000.000	\$		\$	1,216,217	\$	567,632	Design
Polo Road Widening	\$	12.800.000		10.600.000	\$		\$	2.200.000	\$	412.921	Design
Blythewood Road Area Improvements	\$, ,	\$	13,000,000	\$		\$	8,000,000	\$	454.574	Design
Total Widenings	\$	281.877.017	\$	280,491,202	\$	31,980,000	\$		\$	129.888.375	
INTERSECTION IMPROVEMENTS			-			,,	Ť	,,		,,	
Clemson Rd. & Rhame Rd./North Springs Rd.	\$	3.500.000	\$	4.096.203	\$	- :	\$	(596.203)	\$	3.862.066	Complete
Broad River Rd. and Rushmore Rd.	\$	-,,	\$	1,213,739	\$		\$	2.486.261	\$	1,198,504	Complete
Farrow Rd. and Pisgah Church Rd.	\$	-,,	\$	2,243,860	\$		\$	1,356,140	\$	2,068,722	Complete
North Springs Rd. and Risdon Way	\$		\$	1.936.802	\$		\$	(136.802)	\$	2.044.927	Complete
Summit Pkwy and Summit Ridge Rd.	\$	500.000		1,425,120		-		(925,120)		1,407,819	
Kennerly Rd. & Coogler Rd./Steeple Ridge Rd.	\$,	\$	2.736.144	\$	-	•	(836,144)			Complete
Wilson Blvd. and Pisgah Church Rd.	\$, ,	\$	-	\$		\$	3,600,000	\$	405	Complete
Wilson Blvd. and Killian Rd.	\$		\$	_	\$		\$	2.600.000	\$		Complete
Clemson Rd. and Sparkleberry Ln.	\$, ,	\$	12,780,946	\$		\$	(7,680,946)	\$	4.424.348	RW
Bull St. and Elmwood Ave.	\$		\$	3,798,811	\$	- :	•	(1,798,811)		719.610	RW
North Main St / Monticello Rd (constructed with N. Main Widening)	\$, ,	\$	-			\$	(1,100,011)	\$	-	CO
Hardscrabble & Kelly Mill Rd (constructed with Hardscrabble Widening)	\$		\$	_	_		\$	3.000.000	\$	_	CO
Garners Ferry Rd. and Harmon Rd.	\$	-,,	\$	1,583,878			\$	1.016.122	\$	375,017	RW
North Springs Rd. and Harrington Rd.	\$		\$	1,352,631	\$		\$	647,369	\$	756.240	CO
Screaming Eagle Rd. and Percival Rd.	\$, ,	\$	1,600,000	\$	-	•	(600,000)		377,216	RW
Total Intersection Improvements			\$	34,768,133	\$		\$	2.131.867	\$	19.833,908	1000
SPECIAL PROJECTS		,,	-	2 .,. 30, 100	<u> </u>		*	_,.51,001	*	,	
Riverbanks Zoo Transportation Related Projects	\$	4.000.000	\$	3.345.525	\$	- :	\$	654.475	\$	3.345.525	Complete
Innovista 1 (Greene St. Phase 1)	\$	50,000,000		18,119,764	\$	-	\$	8,644,207	\$	17,897,970	
Innovista 2 (Greene St. Phase 2)	7		\$	23.236.029	\$	_	•	-,- / .,=0/	\$	15.408.083	CO
Innovista 3 (Williams St.)			\$	-	\$	-			Ψ	. 0, .00,000	NS
Shop Road Extension Phase 1	\$	71,800,000		35,163,888	\$		\$	13,112,788	\$	32,446,866	
Shop Road Extension Phase 2	¥		\$	27.000.000	\$	-	+	.5,2,.50	\$	1.113.871	Design
Kelly Mill Road	\$		\$	4,500,000	\$		\$	_	\$	-,,	NS
Commerce Drive Improvements	\$		\$	5.000.000	\$		\$	_	\$	4	NS
Neighborhood Improvement Projects	\$	-,,	\$	63.000.000	\$		\$	994.090	\$	10,803,792	Various
Total Special Projects		198.300.000	_	179,365,206	_	4.470.765	_	23.405.559	\$	81.016.111	74
INTERCHANGE (I-20 / Broad River Road)	\$	52,500,000	_	52,500,000	\$, -,	\$	-	\$		NS
DIRT ROAD PAVING	\$		\$	45.000.000	\$		\$		\$	22.930.679	Various
RESURFACING	\$	40,000,000	•	41,400,000	\$		\$		\$	30,200,369	Various
PROGRAM (traffic studies / plans / mitigation bank)	\$		\$		\$, ,	<u>Ψ</u> \$	1.559.844	\$	14.135.574	- various
									Ψ		-

BIKE/PED/GREENWAY (Referendum Total = \$80.9M)	RE	FERENDUM	CURRENT ESTIMATE	RE	OUTSIDE FUNDING / EIMBURSEME NTS	,	VARIANCE	EX	(PENDED TO DATE	*PHASE
GREENWAY PROJECTS										
Three Rivers Greenway Extension 1A/1B	\$	7,902,242	\$ 7,902,242	\$	-	\$	-	\$	7,733,039	CO
Lincoln Tunnel Greenway	\$	892,739	\$ 1,496,947	\$	323,680	\$	(280,528)	\$	1,512,061	Complete
Gills Creek A (Ft. Jackson Blvd. to Timberlane Dr) **	\$	5,376,724	\$ 5,376,724	\$	_	\$	-	\$	629,944	Design
Smith/Rocky Branch C (Olympia Park to Granby Park) **	\$	2,747,621	\$ 2,747,621	\$	-	\$	-	\$	303,242	Design
Crane Creek B (Three Rivers to Mountain Dr) **	\$	2,796,039	\$ 2,796,039	\$	-	\$	-	\$	-	Design
Columbia Mall Greenway	\$	648,456	\$ 648,456	\$	-	\$	-	\$	-	Design
Polo Road / Windsor Lake Boulevard Connector **	\$	490,741	\$ 490,741	\$	-	\$	-	\$	-	NS
Total Greenway Projects	\$	20,983,779	\$ 21,458,770	\$	323,680	\$	(151,311)	\$	10,302,869	
BIKEWAY PROJECTS	\$	22,008,773	\$ 22,008,773	\$	-	\$	-	\$	278,100	Various
SIDEWALK PROJECTS	\$	26,926,370	\$ 26,926,370	\$	2,794,002	\$	2,794,002	\$	8,539,577	Various
PEDESTRIAN IMPROVEMENT PROJECTS	\$	2,836,080	\$ 1,136,080	\$		\$	1,700,000	\$	901,090	Complete
Undesignated	\$	8,146,354	\$ -	\$	-	\$	8,146,354	\$	-	
TOTAL BIKE / PED / GREENWAY	\$	80,901,356	\$ 71,529,994	\$	3,117,682	\$	12,489,045	\$	20,021,636	
OTHER PROGRAM COSTS	\$	333,091,000	\$ 352,299,369	\$	-	\$	(19,208,369)	\$	869,475	

TOTAL PROGRAM \$ 1,070,129,217 \$ 1,057,353,904 \$ 40,968,447 \$ 53,743,761 \$ 318,896,127 * Approved CTIP is through 2020 and amounts listed are for approved phases of work in that time period; approval of 2017 CTIP is pending.



Financial Highlights FY 2021 Month End June 2021

100% of fiscal year completed

- Net Income (Loss):
 - Excluding depreciation Month = ~\$2.18M

Actual YTD = \sim \$3.40M

- Total Revenue:
 - O PTD = \$4.48M

Actual YTD ~ \$32.18M

Compared to 100% of annual budget of ~\$44.05M; total YTD collections represent an average ~73% of annual budgeted amount

- Total Expenses (w/depreciation):
 - O PTD = \$2.56M

Actual YTD ~ \$31.90M

compared to 100% of annual budget of ~ \$47.53M; total YTD expenditures represent an average ~ 67% of annual budgeted amount

- YTD paid to contract operator RATP Dev 7/1/2020 to reporting month: ~\$11,802,129
- Professional Contract Svcs, Marketing & Security (4203, 4361, 4509):

•	ABLE South Carolina Burr Forman McNair CTEE Chernoff Newman, LLC	3,794 18,585 200 1,350	SwiftlyThe LeFlore Group	1,733 10,980
•	iT1 Solutions Natavis Harris (planner consultant) Robinson Gray Law Firm	5,500 5,200 1,372	 Security (4509) Marketing, Adv & Promotion (Flock & Rally included - 4203) 	55,772 38,940

- o Facebook Ad o F&R Adv expenses
- o F&R website design
- o WP Engine
- Total collections of Penny Revenue since 2013 to present:
 - \checkmark \$140,461,357 of \$300,991,000 allocation; remaining balance = \$160,529,643
 - ✓ Payments received from Richland County.
 - o Aug 2020 \$4,369,088
 - o Nov 2020- \$5,622,504
 - o Feb 2021 \$5,148,622
 - o April 2021 \$5,582,888

Central Midlands Regional Transit Authority Condensed Statement of Financial Position Period Ended 06/30/21

		ctual PTD /30/2021		Actual YTD 6/30/2021	E	Budget YTD FY 2021
Revenues:						
Passenger Fares/Revenue Contracts		220,640		1,885,067		1,993,122
Special (Advertising, Interest, Rental, Etc)		29,217		455,904		409,120
Admin/Misc		258		440,681		350,600
Local Revenue (The Penny)		1,860,963		24,724,384		17,955,696
Reimbursement (RTAP, UofSC, etc)		-		1,375		916,353
State (SCDOT)		-		493,881		698,596
CBDG & Hospitality		4,167		67,413		95,000
Federal		2,361,182		4,109,315		21,628,321
Total Revenue	\$	4,476,427	\$	32,178,020	\$	44,046,808
Expenses:						
Contract Operator		1,493,903		17,906,048		23,169,733
Federal/State		422,468		5,634,964		16,014,266
Fuel		113,635		1,243,258		2,668,793
Administrative (includes Salaries & Benefits)		107,713		1,467,988		1,484,811
Professional Services		117,508		1,559,274		2,006,547
Utilities		22,881		276,014		303,300
Other Operating Expenses		16,908		688,649		1,884,449
Depreciation		264,357		3,124,042		-
Total Expenses	\$	2,559,372	\$	31,900,236	\$	47,531,900
Net Income (Loss) From Operations + Depreciation add back:		0 101 410	<u>,</u>	0.401.005	<u>^</u>	(2.405.001)
Depreciation and back.	<u>\$</u>	2,181,413	Ş	3,401,825	Ş	(3,485,091)
Cash:						
Wells Fargo						
Petty Cash				170		
Operating Acct				1,703,809		
OPTUS Bank				· ·		
Operating Reserve Funds		3,799,173				
Capital Reserve Funds		2,758,963		6,558,136		

Central Midlands Regional Transit Authority Condensed Statement of Financial Position Period Ended 06/30/21

Local Gov't Investment Pool

Emergency Reserve		8,563,410	
Operating Reserve		8,563,410	17,126,819
Security Federal Bank			
Operating/Sweeps Acct			4,436,851
	Total Cash		\$ 29,825,785
Total Assets			\$ 70,348,044
Total Liabilities			\$ 11,299,497

M/DBE Tracking Local Funds Only

July 1, 2020 - June 30, 2021

	Fiscal Year Summary July 1, 2020 - June 30, 2021) The COMET/Contractor Vendor Name			he COMET Paid Vendor YTD		ount DBE Paid YTD* irect/Indirect)	Contract M/DBE Requirement	Percentage of Goal Achieved
Vendors Paid - Contracts with M/DBE Goal	\$ 13,332,654.62	1 A James Global Services	\$	30,365.98	\$	30,365.98	100%	100%
# M/DBEs Paid*	\$ 4,196,608.98	2 AOS Specialty Contractors (20%)	\$	251,918.07	\$	251,918.07	100%	100%
The COMET M/DBE Goal	25%	3 Able South Carolina	\$	126,199.54	\$	2,900.00	2%	2%
M/DBE Goal Percentage Achieved	31.5%	4 Amerigas	\$	479,869.51	\$	9,360.00	2%	2%
# Vendors with M/DBE Goal	20	5 Apollo Video/Luminator Tech (20%)	\$	27,330.87	\$	-	10%	0%
Note: Data reviewed from The COMI from July 2020 - June 2021	ET's Check Register	6 B & C Associates	\$	33,697.50	\$	33,697.50	100%	100%
**Payments being verified for RATE	P Dev	Brownstone Construction Group 7 (MBE) (20%)	\$	72,622.27	\$	66,853.77	2%	92%
		8 Burr Furman McNair	\$	369,847.00	\$	73,730.00	2%	20%
		9 Capital Building Services	\$	111,825.61	\$	111,825.61	100%	100%
		10 Chernoff Newman	\$	55,418.75	\$	4,050.00	2%	7%
		11 CR Jackson Inc (20%)	\$	128,835.66	\$	14,668.00	5%	11%
THE CONTRAL M.		12 Flock and Rally	\$	311,302.20	\$	311,302.20	100%	100%
	ET	13 IT1 Solutions (20%)	\$	*	·	-	2%	0%
CENTRAL MI	IDLANDS TRANSIT	14 New Age Protection	\$		\$	241,516.20	100%	100%
		15 RATP Dev**	\$	<u> </u>	\$	2,991,211.99	20.06%	28%
		16 Strategic Mapping (20%)	\$	•		18,390.00	7%	5%
		17 The LeFlore Group	\$	•		11,435.34	100%	100%
		18 Tolar Manufacturing (20%)	\$	<u> </u>		2,389.60	2%	2%
		19 Transit Mgmt Oversight & Solutions	\$	·		17,014.92	100%	100%
		20 Walker White (20%)	\$	72,154.00	\$	3,979.80	12%	6%

Total Payments

\$13,332,654.62 \$ 4,196,608.98

31.5%



To: Transportation Penny Advisory Committee, et al

From: Natavis Eric Harris, Planning & Development Specialist

Date: Monday, August 30, 2021

Subject: The COMET – Planning Activities Update

Over the past couple of months, The COMET has focused its planning efforts on adjusting to the "New Normal" of transit. The following planning activities from 07/01/2021 through 08/30/2021 are listed below:

- Adjusted UofSC service schedules for Fall semester
- Completed Route Analysis
- Met with City of Columbia to discuss plans for Lucius & River
- Discussed outstanding MUTCD warrants to install traffic signal at Lucius & River
- Met with Coalition of Downtown Neighborhoods to discuss upcoming transit plans
- Continued the schedule auditing process with Swiftly
- Revised service agreement with Lyft
- Met with Thomas Kowalski from Urban Transport Associates to discuss federal approval of APC data
- Reviewed service change documents
- Conducted site plan reviews
- Added accessibility information both on route and stop level to the GTFS
- Continued work to install advertisement benches throughout service area
- Started verifying turn-by-turns in Remix with Strategic Mapping Dispatch Portal
- Implemented GTFS tracking into Transit App and Google Maps
- Included amenity layer in Remix for planning purposes

Ridership Report

Macronip Report									
June		2020		2021				Difference from Previous Year	
Route	Description	Boardings	Boardings per vehicle hour	Boardings	Boardings Per hour or Trip (Efficiency)	Subsidy per passenger	Farebox Recovery Ratio	Boardings	Efficiency
<u>s</u>	All Boardings Total	148,196		118,084				▼ -30,112	
totals	Fixed-Route Total	140,980	7.6	111,741	8.3	\$ 6.83	13.6%	▼ -29,239	0.7
	Weekday Service	112,461	9.1	92,664	8.9	\$ 6.35	14.5%	-19,797	▼ -0.2
Systemwide	Saturday Service	16,192	7.5	11,243	7.4	\$ 7.89	12.0%	-4,949	▼ -0.1
	Sunday Service	12,327	6.3	7,834	5.4	\$ 11.05	8.9%	-4,493	▼ -0.8
	Flex Route	1,028	2.8	1,385	3.8	\$ 16.39	6.2%	<u>▲</u> 357	1.0
်	DART	3,707	2.3	4,958	3.1	\$ 22.07	24.8%	1,251	▲ 0.8

Central Midlands Regional Transit Authority 3613 Lucius Road Columbia, SC 29201

803.255.7133 - p 803.255.7113 - f info@TheCOMETSC.gov

CatchTheCOMETSC.gov

LeRoy DesChamps, Interim Executive Director Derrick Huggins, Chair Allison Terracio, Vice Chair Christopher Lawson, Secretary Andy Smith, Treasurer

Board Members:

Will Brennan, Stephen Cain, John V. Furgess, Sr., Carolyn Gleaton, Mike Green, Leon Howard, Skip Jenkins, Al Koon, Lill Mood, Robert Morris, Geraldine Robinson, Debbie Summers, William (B.J.) Unthank, Barry Walker, Overture Walker

Reimagine The COMET

- The COMET officially launched the Reimagine The COMET planning effort on July 6, 2020 where local
 planners and staff representatives discussed community needs for transit. Elected officials were
 welcomed to join a daily 4 p.m. call to provide any additional feedback.
 - Using the project timeline listed below, The COMET is in the final stages of the public outreach phase. The Reimagine The COMET website was released to the public on September 1, 2020.
 - JWA is in the process of receiving input from the Board of Directors.
 - The board voted to design service to support 60% ridership and 40% coverage.
 - The COMET is now coordinating plans to aligned with the proposed location for the Lucius & River SuperStop.
 - Online survey remains open to the public for feedback until further notice.

Project Timeline



Bus Stop Improvements

Waiting on amenities to arrive on September 15, 2021.

Central Midlands Regional Transit Authority 3613 Lucius Road Columbia, SC 29201

803.255.7133 - p 803.255.7113 - f info@TheCOMETSC.gov

CatchTheCOMETSC.gov

LeRoy DesChamps, Interim Executive Director Derrick Huggins, Chair Allison Terracio, Vice Chair Christopher Lawson, Secretary Andy Smith, Treasurer

Board Members:

Will Brennan, Stephen Cain, John V. Furgess, Sr., Carolyn Gleaton, Mike Green, Leon Howard, Skip Jenkins, Al Koon, Lill Mood, Robert Morris, Geraldine Robinson, Debbie Summers, William (B.J.) Unthank, Barry Walker, Overture Walker