

Transportation Penny Advisory Committee Meeting Monday, February 19, 2019 at 5:30 PM 4th Floor Conference Room 2020 Hampton Street, Columbia SC 29202

Meeting Agenda

1.	Call to Order	Mr. Phillip Simoneaux
2.	<u>Approval of Minutes – No Quorum (Pages 1-11)</u>	Mr. Phillip Simoneaux
3.	Public Comments	
4.	Office of Small Business Opportunities (Pages 12-17)	Mr. Bryant Davis
5.	Transportation Program (Pages 18-19)	Dr. John Thompson
	 Council Approvals Preconstruction Update Construction Update Miscellaneous 	Mr. David Beaty
6.	The Comet Program (Pages 20-27)• Comet Memo• Financial Report• DBE Report	Mr. John Andoh
7.	Other Business	
	• Next scheduled meeting: March 25, 2019	

8. Adjournment

Transportation Penny Advisory Committee January 28, 2019 – 5:30 PM 4th Floor Conference Room 2020 Hampton Street, Columbia 29204

COMMITTEE MEMBERS PRESENT: Frank Anderson, Richard Brown, Phillip Simoneaux, Larry Funderburk, John Epting, Cyril Busbee, Jr., Karim Johnson and Lee Mashburn

OTHERS PRESENT: Michelle Onley, Kimberly Toney, Bryant Davis, Nathaniel Miller, Mohammed Al-Tofan, Michelle Rosenthal and Cheryl Cook

CALL TO ORDER – Mr. Phillip Simoneaux called the meeting to order at 5:30 PM

APPROVAL OF MINUTES: No quorum.

<u>PUBLIC COMMENT</u> – No one signed up to speak.

OFFICE OF SMALL BUSINESS OPPORTUNITIES UPDATE

- Executive Summary: This report is submitted pursuant to Ordinance(s) 049-13HR and 058-16HR to ensure that the OSBO team provides support to the County to ensure that the SLBE has equal opportunity to participate in County contracts for all six (6) Industry Categories: Construction Services, Professional Services, Non-Professional Services, Engineering Services, Architectural Services, and Wholesale Operations.
- Purpose: The purpose of this report is to manage the ongoing requirements of the Ordinance(s), improving and creating new Standard Operating Procedures (SOPs), and ensuring payments to contracted SLBEs.
- ◊ Analysis: SLBE Certified Firms (Active Certification) 78 Firms
- **Contract Participation:**
 - Payments to SLBE Certified \$33,514,501
 - Payments to Uncertified Firms \$121,400,800
 - Total \$154,915,301

Department Outlook:

- *i.* Facilitating increase in County wide SLBE utilization in County wide contracts
 - OSBO staff is collaborating with RC Directors to identify current vendors to become certified SLBEs
- *ii.* Continued review of PDT SLBE Contractual Compliance
 - PDT SLBE Participation Update and Payment Invoices

Transportation Penny Advisory Committee January 28, 2019

Business Development

- *i.* OSBO Website Highlights
- *ii. Highlighted Articles*
 - Firm's Featured Stories
 - Bayrich Virtual Business Solutions, LLC District 10
 - Pruitt Consulting Services (PCS), LLC District 9
- iii. Participated in three SLBE site visits
- Financial Resources Coordinator:

(Projects Completed)

- *i.* Attended Richland County Dirt Road I Project Bid Opening
- *ii.* Held a Cross Functional meeting with Transportation and Procurement Departments to discuss collaboration in setting utilization goals for SLBEs
- *iii.* Reconciled multiple undocumented payments (time and month information is pulled)
 - ✤ Number of payments due to prime 35
 - ✤ Number of payments due to subcontractors 141
- Certification & Compliance:

(Projects Completed)

i. Completed three (3) new certifications and four (4) re-certification with five (5) new certifications pending and eight (8) re-certifications pending

TRANSPORTATION PROGRAM UPDATE

- ♦ <u>Council Approvals:</u>
 - <u>Clemson Road Widening</u> Award to Construction.
 - <u>Candlewood Neighborhood Plan Phase 3</u> Award to Construction.
 - <u>Pedestrian Intersections</u> Award to Construction
- Preconstruction Update:
 - <u>Procurement Items</u> PDT opened bids on 1-23-19 for Broad River Neighborhood and will open bids on 1-30-19 for Dirt Road Package I (7 roads), as well as open bids for the Southeastern Neighborhood Improvement Project (SERN) on 2-20-19. PDT is coordinating with County staff to advertise Dirt Road Package J (6 roads). Polo Shared Use Path, and Harrison Sidewalk in the next few weeks followed by the North Springs/Harrington Intersection. Atlas Road Widening and Greene Street 2 are tentatively scheduled to be advertised for construction in late May 2019.
 - <u>Blythewood Widening Phase 1</u> The PDT is actively procuring Right of Way. 95% Complete plans were delivered from the OET on 1-11-19.
 - <u>Broad River Road Widening</u> 65% Complete plans are expected from OET in April 2019
 - <u>Crane Creek Greenways</u> A Public Meeting was held on 1-15-19

Transportation Penny Advisory Committee January 28, 2019

- <u>Smith/Rocky Branch Greenways</u> Public Meetings are scheduled for 2-13-19 and 2-21-19
- <u>Blythewood Area Improvements</u> Public Meeting is scheduled for 1-24-19. This project is in the Town of Blythewood and is included with 4 other projects. The other 3 they have not started any development on. The 1st project is the Town's Priority #1: McNulty Street Improvements. Of the 44 people that attended the public meeting, 16 left comments. The team presented 2 different conceptual typical section alternatives. From the comments, they have a good idea of what they want to move forward with.
- <u>Lower Richland Boulevard Widening</u> Public Meeting is scheduled for 2-28-19. Design work to include surveys and traffic counts continues.
- <u>Polo Road Widening</u> Public Meeting is scheduled for 1-31-19 at Northeast Presbyterian Church. Design work to include surveys and traffic counts continues.
- <u>Bull/Elmwood Intersection</u> Right of Way acquisition is in process. 95% complete plans have been submitted to SCDOT. Coordination with business owners is ongoing.
- <u>Garners Ferry/Harmon, North Springs/Harrington, and Screaming Eagle Percival Intersections</u> 95% complete plans were submitted to SCDOT on 8–23-18 for initial review. Right of Way acquisition is nearly complete.
- <u>Shop Road Widening</u> Right of Way acquisition has been authorized to proceed by SCDOT.
- <u>Shop Road Extension Phase 2</u> Design work to include surveys and traffic counts continues. A public meeting was held on 12-6-18 at Bluff Road Park from 5-7.
- <u>Greene Street Phase 2</u> Design remains approximately 99% complete. Detailed design is being coordinated with the railroad and one drainage outfall location. Project critical items remain Railroad Agreements and County/City IGA. Right of Way acquisition/coordination of the USC Facilities building has been completed.
- <u>Broad River Corridor Neighborhood Improvement Plan</u> Public Meeting is scheduled for 3-7-19. Design work to include surveys and traffic counts continue.
- <u>Decker/Woodfield Neighborhood Plan</u> 95% complete plans for Chatsworth Connector and Faraway Sidewalks are under review by the PDT.
- <u>Trenholm Acres/Newcastle Neighborhood Plan</u> Design work to include surveys and traffic counts continues.
- <u>Gills Creek Greenway</u> Phase 2 and 3 design continues.
- ♦ <u>Construction Update</u>
 - <u>Clemson Road Widening</u> Construction Notice-to-Proceed is 1-28-19 with a 2 year duration.
 - <u>North Main Street</u> Both the SCE&G and Joint Use utility duct work are essentially complete. The waterline relocation and sewerline rehabilitation are also essentially complete. Contractor has started raising the roadway profile from Anthony to railroad trestle.
 - <u>Shop Road Extension Phase 1</u> The entire project is nearly complete. A tentative completion date is 3-31-19.
 - <u>3 Rivers Greenway</u> Installation of the concrete pathway in now 95% complete. The 900' section of elevated boardwalk in the vicinity of the rapids is 90% complete. Construction of a 30' bridge over the Mill Race abutment is scheduled to begin in the next few weeks. Work is progressing on the bathrooms, ranger station, and parking lot which is now paved.
 - <u>Magnolia/Schoolhouse Sidewalks</u> Construction is underway.
 - <u>Dirt Road Packages G and H</u> Construction is underway.
 - <u>Pelham/Tryon Sidewalks</u> Construction nearly complete.
 - <u>Resurfacing Package O (39 roads)</u> Construction approximately 60% complete and well ahead of the

Transportation Penny Advisory Committee

January 28, 2019

November 2019 completion date.

• <u>Resurfacing Package P (57 roads)</u> – Work is just beginning and has a completion date of November 2019.

Mr. Beaty stated from last quarter the overall program as stayed essentially the same. The significant change is, Clemson Road Widening's construction bid came in approximately \$5 million below the engineer's estimate.

**Is the PDT looking for the lowest bidder?

Mr. Beaty stated, in construction, they take the lowest, qualified bid. That is normal County, SCDOT, Federal processes with a construction bid, assuming the contractor supplies all the required forms, and meets all of the requirements.

**By qualified, you mean all your concerns are addressed?

Mr. Beaty stated it is more so a matter of did they issue the bonds, could they get bonded, have they provided the insurance, did they meet their SLBE goal, and have they documented that. They go through the paperwork, after they submit their bid, to make sure they provided all the correct paperwork.

**When the agenda was received, last week, none of the upcoming public meetings notated in the agenda were listed on the Penny website.

Mr. Beaty stated he will ensure all of the dates are placed on the Penny website.

**Why are they raising the profile of the street on North Main Street, near the train trestle?

Mr. Beaty stated, to meet the design criteria, it required the grade be raised a little bit. Coming over the hill and meeting under the trestle, the designer set the grade, which is causing it to be brought up. In some of the areas, when you are going through curves, the roadway is super-elevated, so if a business is on the outside of a curve they experience more fill on their side, than on the inside of the curve.

**How much of an increase are we talking about for some of these businesses?

Mr. Beaty stated, in some businesses, it is at least 3-feet. The edge of their drive may be higher than it used to be, and when you come back down, you are getting into these businesses' parking lots.

**Is that going to cause motorists probably getting into and out of these businesses?

Mr. Beaty stated it will not. What they typically do is get permission from the business owner to give them a flatter driveway. Sometimes, if a business owner does not want to give permission, then we take their driveway to the edge of right-of-way, which could be steeper. It is a situation where the property owner, if they do not want to give permission, then they will get a steeper drive. If they want to give permission, then they can flatten the drive, but then that would go beyond the right-of-way onto their parking lot.

**Inquiry about the progress with Greene Street Greenway

Mr. Beaty stated they are making progress. They have had 3 significant issues: (1) Working out the right-of-way with a property owner, which they believe they have done; (2) County has entered into an agreement, and has acquired a

Transportation Penny Advisory Committee January 28, 2019

piece of property from the University (Facility Building); and (3) Working out a Richland County/City of Columbia agreement and getting the 2 railroad agreements finalized. They are facilitating both points of communication, but that is really between County Legal and City Legal, and between the railroads and the City/County to finalize those agreements. They are optimistic that all the parties will execute the agreements to allow them to advertise in May.

**How is coordination going with Bull/Elmwood Intersection?

Mr. Beaty stated they have had some concerns from the Church of God, and how their access is going to be changed. Today, they have a couple of small drive accesses right out onto Elmwood, and the SCDOT is requiring those drives be closed. What they are working out with the church is how they will have to turn down the side street and come in through their parking lot to access the entirety of their parking lot. They are having that appraised, and the cost to improve their parking lot, due to losing the 2 drive accesses, will negotiated with the church, in an effort to make them whole. He stated some of their parishioners are not going to be happy that they are losing driveway access on Elmwood, but SCDOT is saying that is a non-negotiable area. Across the street at the gas station, they are working out with the SCDOT what they will us to do. The gas station has 2 driveways on Elmwood and 2 driveways on Bull Street. SCDOT is asking us to close 1 driveway on Bull and 1 on Elmwood. To do that would greatly restrict the flow of business on the gas station, so they are trying to work with SCDOT to modify and leave access, but still improve the situation.

**Was the parking situation worked out with the No Name Deli owner?

Mr. Beaty stated he did not know that worked out is the right phase. There are 3 existing spaces along Elmwood that are free and open to the public, and not metered. The spaces are adjacent to No Name Deli, but with the widening of Elmwood those 3 spaces are going to be removed. That has been a big concern of No Name Deli. He does not know that there is a way to mitigate that. The answer, which is not well received by No Name Deli, is there is plenty of metered spaces one block away. The owner of No Name Deli may dispute that his clients will pay a meter, and walk a block, versus park for free right outside his door. Conversely, those 3 spaces are not dedicated to him. He does not pay taxes for them. They are public spots. He is sure the owner of No Name Deli would take issue with how he characterized it, but he thinks those are the facts. He does not see a way we are going to mitigate those 3 spots for No Name Deli.

**Where were the additional \$7 million in resurfacing funds realized from?

Mr. Beaty stated within the overall Penny Program there were 10 broad categories; widenings, intersections, dirt roads and resurfacing. The resurfacing pot of money, in the referendum, had \$40 million. The CTC has put in \$1.4 million to help with resurfacing. With a future package, which we hope to advertise in March/April of approximately \$7 million more, then we will have either built or gotten under contract, \$37 million of the \$40 million. It will take the contractor all of 2019 and 2020 to do the work, but we will have at least gotten \$37 million out of \$40 million under contract, or built, to hedge against future construction increases.

**What is the selection process for streets, in subdivisions, to be resurfaced?

Mr. Beaty stated, when we first got started with the program in late 2014, the PDT used a van and they physically drove all 555 miles of paved roads the County owns. They took pictures and mapped all 555 miles, then they assigned a numerical score (0- Failing to 100 – Brand New). They have been going down the ranking process, identifying groups of roads to get to. They started with the worst and they are working up to the better roads. They have put out or built approximately 400 individual roads. They should get another 250 – 300 before the program finishes. He stated approximately a quarter of the County's existing paved roads will be done for the \$40 million.

Transportation Penny Advisory Committee January 28, 2019

**What is the criteria for sidewalks?

Mr. Beaty stated there was a category in the referendum for sidewalks. It included 56 individual sidewalks, and they were all listed. A few of the neighborhoods had sidewalks as a part of them. The challenge is we cannot add new projects to the program because the referendum had a list of project. They have planned to complete 50 of the 56 and the remaining 6 are significant projects, and he does not know that there will be enough funds in the sidewalk category to capture all 6, so that will have to be a conversation on how we address those. A lot of people inquire about how to get a sidewalk in this neighborhood, and the short answer is, if it was not already listed, we cannot add it to the program. The alternative would be to go to the CTC or the City. That is not a popular answer, but that is a matter of it was a defined list, and by ordinance we have to build what was on the list. For example, there were only 14 road widenings. A new road may need to be widen, but we cannot add that new road.

THE COMET PROGRAM UPDATE

◊ <u>COMET Memo</u>

Service Changes: Several services changes are scheduled for January 28, 2019 including peak-hour, 30minute service on the 801 serving Broad River Road and the Harbison area, moving the 501 from Taylor Street to Laurel Street to allow more time at the SuperStop at the end of the line, and moving several other routes to this SuperStop, located at Columbia Place Mall. The Soda Cap Connector is also being redesigned to include W. Columbia and use fewer buses and service hours. There will also be a fare increase with this service change affecting the base fare and related fares. The All-Day reduced will also increase from \$3 to \$4 and \$1.50 to \$2, respectively. The 5-day will no longer be sold, but there is no change to the 7-day and 31day cards.

<u>Recent Community Events</u>: The COMET has been engaged in a series of ongoing listening sessions to get community input on all agency activities. The list of recent sessions is:

November 27, 2018 – Main Public Library; November 29, 2018 – Cecil Tillis Center; January 7, 2019 – Eastover Library; January 10, 2019 – Forest Acres Municipal Courtroom; and January 17, 2019 – Eau Claire Print Building

<u>New Mobility</u>: The COMET is launching sever initiatives to expand our ridership base and provide improved mobility to our current customers. These programs are:

- The COMET on the GO In a partnership with the transportation network companies Uber and Lyft, the COMET is offering a \$5 subsidy to the COMET passengers using these two services in two ways. The COMET to the Market is intended to connect riders with fresh food. The subsidy is available twice per week (or roundtrip) to fresh food markets in the COMET's service area. The COMET at Night offers the subsidy from 9 PM to 3 AM to help workers get home when the regular service is unavailable or less frequent.
- Van Pool Working with Enterprise, the COMET offers a \$500/month subsidy, per van, used for commuting into or from Richland or Lexington Counties. Enterprise organizes and insures the vanpools and makes all other arrangements using specially branded, purple vans. There is a cost to the users for the vanpool and the program is for commuting, for example, taking a trip out of town.

• Blue Bike – The COMET is sponsoring several bike stations for the Blue Cross Blue Shield/City of Columbia bike share, known as Blue Bike. Riders can get a code from coach operators allowing unlimited free rides of up to 45 minutes each.

<u>Summit Parkway Upgrades</u>: The COMET is working closely with the PDT to upgrade a number of stops on Summit Parkway to full ADA compliance and in some cases add benches and 2 shelters on Hardscrabble.

- <u>Ridership Report</u> The COMET has redesigned their ridership report. The Board has adopted new standards. The new standards allow them to better evaluate transit services, based on the type of service that is being operated.
- ◊ January Service Changes

Route #	Description of Service Change	
All Routes	Connection Protection Zones will now become SuperStops	
Orbit	The Orbit will be better identified for the 101, 301, 401 and 701, as well as Routes 21, 28	
	and 61. The Orbit is buses operating on Laurel, Sumter, Gervais or Pendleton and Assembly	
	Streets.	
Soda Cap	Redesign route to serve State Street, Alexander Drive (W. Cola./Cayce), Vista, and Main	
Connector 1	Street, every 25-30 minutes with one vehicle. Sun-Wed service is from 9 AM to 6 PM	
	(except on Fireflies game days) Thurs, Fri and Sat service is from 9 AM to 12 Midnight.	
	Extend pilot to July 2019. The route will be interlined with Soda Cap Connector 2.	
Soda Cap	Redesign route to serve Main Street. Allen/Benedict Colleges and Five Points every 25-30	
Connector 2	minutes. Sun – Wed service is from 9 AM to 6 PM (except on Fireflies game days) Thurs, Fri	
	and Sat service is from 9 AM to 12 Midnight. Extend pilot to July 2019. The route will be	
	interlined with Soda Cap Connector 1.	
Soda Cap	Extend pilot to August 2019 and operate service to Fireflies games in the 2019 season	
Connector 3	during game days only (1 hour before to 1 hour after game).	
26	Hourly service from 6 AM - 6 PM (Mon – Fri) 9 AM - 5 PM (Sat); Reroute via Taylor &	
	Hampton Streets instead of Gervais Street. Use Soda Cap Connector 1 for service on	
	Gervais Street; No longer interlined with Route 12.	
28	Hourly service from 5 AM - 7 PM (Mon – Fri) 9 AM – 5 PM (Sat); Interline with Route 12	
31	SC Vocational Rehabilitation will be added to Route 31 instead of the 301 for trips	
	departing Koon & Cody SuperStop at 7:20 AM; 8:20 AM, 11:20 AM; 1:20 PM (by	
	reservation) and 3:20 PM	
32	Travel via Main St. to serve Piggly Wiggly inbound instead of Alida St.; Reschedule route.	
42	Extend to Crowson SuperStop	
45	Interline with the 401	
52X	Eliminate 6:15 AM trip departing Blythewood and 5:50 PM trip departing Transit Ctr.	
53X	Interline with Route 57L on weekdays and serve new Columbia Place Mall SuperStop	
55	Interline with the 501 and serve new Columbia Place Mall SuperStop	
57L	Interline with Route 53X on weekdays; Fill in midday gap on weekdays – 10:27 AM – 1:30	
	PM and 3:27 PM – 4:30 PM	
75	Move to Columbia Place Mall SuperStop for better connections to Routes 53X, 55 and 75;	
	An additional evening trip departing Forest Dr. SuperStop is added at 10:40 PM on	
	weekdays to end at Parklane Road @ SR-277	
82X	Last departure from Transit Ctr. is 7:30 PM. Use the 801 for later service, 7-days a week.	

Transportation Penny Advisory Committee

92X	New route connecting Columbia and Nephron Pharmaceuticals, Amazon and CMC Steel				
	with 1 AM and 1 PM trip, Mon – Sun via 12 th St. Extension				
201	Route will operate hourly, seven days a week and renamed Route 21 – Rosewood Dr.;				
_	Extend to Crowson SuperStop				
301	Revise turn-around loop to travel via Koon to North Main, to Wilkes Road to better serve				
	Piggly Wiggly and connect to the 101, Routes 31 to 32 at Koon & Cody SuperStop;				
	Discontinue service to SC Vocational Rehabilitation Dept. (Use Route 31); Shorten Orbit				
	routing to Gervais Street				
501	Interline with Route 55 and serve new Columbia Place Mall SuperStop. Realtime schedule.				
	Last weekday trip departs Transit Ctr. at 10:15 PM and weekend trip departs at 9:15 PM.				
601	Renumber to Route 61 – Shop Road				
801	Add 30-minute service, Mon – Fri from 6 AM – 10 AM; 4 PM – 12 Midnight; Extend				
	selected trips to Midlands Technical College – Harbison and Harbison Theatre; Last trip				
	departs Transit Ctr. at 10:15 PM on weekdays and 9:15 PM on weekends; Add 11 PM				
	departure from Harbison SuperStop to Broad River @ Food Lion on weekdays, bus would				
	continue to Downtown upon request; on the 10 PM weekend trip from Harbison will end				
	at Broad River @ Food Lion, Bus would continue Downtown upon request.				

<u>NEW FARES – Effective January 28, 2019</u> <u>The COMET Fixed Route Fares</u>

The COMET will no longer sell 5-Day All Access Pass and 10-Ride Passes or DART Tokens.

Description	Basic	Discount	Commuter Express
	 Any passenger not eligible for discount fare with qualifying ID 	 Seniors age 65 & older Persons w/ Disabilities Veterans Medicare Card Holders Youth 16 – 18 years old w/ the COMET Half Fare ID Card 	•
One Way	\$2.00	\$1.00	\$4.00
All Access DayPass	\$4.00	\$2.00	\$6.00
7-Day All Access DayPass	\$14.00 (\$2.00 per day)	\$7.00 (\$1.00 per day)	\$28.00 (\$4.00 per day)
31-Day All Access PayPass	\$40.00 (\$2.00 per day)	\$20.00 (\$1.00 per day)	\$80.00 (\$4.00 per day)
Route Deviation Fare on Flex Routes	+\$2.00	+\$1.00	N/A
Transfer (60 minutes only) Requires COMETCard	FREE	FREE	FREE

- DART eligible customers ride free with DART ADA ID Card.
- Interlined routes do not require an additional fare
- The COMET employees, Board Members and Transit Operations Contractor employees ride free.

Transportation Penny Advisory Committee

January 28, 2019

- Children through 15 years old ride free. Children taller than 39 inches through 15 years old must have the COMET Half Fare ID Card to ride free.
- SWRTA customers with a transfer receive one free transfer on the COMET. The COMET customers with a DayPass or Transfer receive one free transfer on SWRTA at joint stops only.
- Children age 10 years old or older can ride unattended. Children under age 10 years old must have a fare paying passenger age 16 years or older.
- Class Pass \$45.00 (Up to 5 adults and 40 students @ \$1.00per ride). Purchase in advance.
- The COMET Half Fare ID Card first card is free, lost card fee is \$5.00.
- Pennies are not accepted on the COMET fareboxes.
- One Personal Care Attendant (PCA) rides free. All other companions pay fare for their category. COMETCard
 - \$2.00 for first card, \$5.00 for lost card. Use for transfers between buses and to load 1-Day, 7-Day and 31 Day passes.

DART Fares

Description	Within the ADA fixed route zone of ¾ mile on either side of the COMET route
One Way	\$4.00
10-Ride Pass	\$40.00 (\$4.00 per ride)
Buddy Fare (5 or more fare paying eligible passengers traveling from/to same location)	\$2.00 per person

- Passengers must be ADA certified or a companion to ride DART
- DART DADA ID Card First card free, lost card fee \$5.00
- One Personal Care Attendant (PCA) rides free. All other companions pay same fare as eligible passenger.
- b <u>Electric Bus Analysis</u> The bus was available for committee members to look at after the meeting.

An in depth report was included in the agenda packet.

**What is Mr. Andoh thoughts on the results of the King County Metro demonstration?

Mr. Andoh stated he found the battery/electric fleet had a much lower maintenance costs. However, they did have higher road calls. He suspects that has to do with charging issues or some kind of mechanical issues, when you compare that to the diesel fleet availability. As you are aware, battery/electric bus technology is fairly new. It looks like 87% diesel fleet was available compared to 84.3% for the battery. The hybrid diesel fleet had a much higher fleet availability, than the diesel and battery/electric, which shows that perhaps the diesel hybrid buses could work also.

**In the table in the agenda, it appears there is a bus related road call every 2,433 miles for the battery/electric bus. What is Mr. Andoh's thoughts on that high rate of failure?

Mr. Andoh stated it concerns him, and it would be highly disruptive to the transit riders. He stated he believes it goes back to the technology and how it continues to evolve.

Financial Report Ending November 30, 2018 – The COMET has implemented Emergency Reserve and Operating Reserve Funds.

Transportation Penny Advisory Committee January 28, 2019

Mr. Andoh stated 8 buses will need to be replaced is in approximately 5 years, and then another 37 buses will need to be replaced in 2030 – 2031. They were pursuing compressed natural gas, at one point, but it seems that compressed natural gas is becoming old technology in the transit industry and agencies are shying away from that. There is also an upfront infrastructure cost to build a SCE&G Station.

**With the planned service expanses, does it look like more buses will have to be procured to accommodate, and how will that affect the agency?

Mr. Andoh stated the enhancements do not require additional buses. They are actually 4 buses or 26% over. They are also modifying services, without having to add routes. They are also leveraging Penny Funds and Lexington County funds with Federal dollars, so they are spending less Penny and using more Federal. They are at a cap where they cannot exceed the cap, when it comes to revenue vehicle service hours until they can find another funding source to help them. If they do anymore expansion, beyond that cap, then they risk expending Penny funds faster than their projected ending. They have a long-term model that helps them project how much Penny funds they are receiving, and when they anticipate reaching that sunset date.

**Does Lexington have a Penny?

Mr. Andoh stated they do not have a Penny. They get \$201,000 of their General Funds to support transit in their County. They get those funds through a combination of the County, Lexington Medical Center, City of West Columbia, City of Cayce and Town of Springdale. The COMET then match that \$201,000 with Federal funds that are generated to the Columbia Urbanized Area. The Columbia Urbanized Area takes into consideration 75% of Richland County and 80% of Lexington County. On top of that, they get State Funds through the State Mass Transit Account, which is distributed based on the populations of Richland and Lexington Counties. There is limited service in Lexington County. The Board authorized Mr. Andoh to create a service equity policy, which will make sure that Lexington County pays for service their County, and Richland County pays for service in Richland County. If a route services both counties, the respective County will pay for the percentage of service in their county.

Newberry County will contribute to the planned express route into Little Mountain.

**Are there any plans to expand into Fairfield and Newberry counties?

Mr. Andoh stated, the Regional Transportation Authority laws allows them to operate within Richland, Lexington, Newberry and Fairfield Counties. The same planning boundaries as the CMCOG has. With the new route that is going to go to Newberry, it is going to test to see the County's participation in transit service. If the pilot proves successful, then they will revisit the Intergovernmental Agreement that created the Central Midlands Regional Transit Authority. That will open the door to see if Newberry wants to contribute more to the system, and also get a seat on the Board of Directors. As it relates to Fairfield, he had a conversation with their transit director, and they are wanting to do more in their County and are looking for advice on what will be the best way to do more service in their County. Right now, they primarily operate a more Medicaid-type program. They are going to start the survey process to see what needs they have in the County, and identification of funding. If they expand into other counties, they want to make sure they are paying their fair share into the service. They also have legacy costs they have to be mindful of (e.g. the facility, the assets). They need to make sure as they add expansion counties to the RTA, they are paying their fair share of the cost for utilizing the facility and buses so that it is not perceived that Richland County is paying for all of these legacy costs for the other counties to benefit from.

Transportation Penny Advisory Committee January 28, 2019 -10-

Councilwoman Terracio thanked the COMET for their assistance with the Allen-Benedict Court relocation.

DBE Report December 2018 and January 2019 – Mr. Andoh stated Transdev Services, Inc.'s goal is to be at 25.9% by June 2020. At this time they are at 25.6%.

OTHER BUSINESS

• Next Scheduled Meeting: February 25, 2019 – 2020 Hampton Street

ADJOURN – The meeting adjourned at approximately 6:45 PM

Transportation Penny Advisory Committee January 28, 2019 -11-



	Transportation Penny Advisory Committee Report
OSBO	February 19
Manager's Report	2019

1. <u>Executive Summary:</u>

This report is submitted pursuant to Ordinance (s) 049-13HR and 058-16HR to ensure that the OSBO team provides support to the County to ensure that the SLBE has equal opportunity to participate in County contracts for all six (6) Industry Categories.

Primary Industry Category					
Construction	Professional	Non-Professional	Engineering	Architectural	Wholesale
Services	Services	Services	Services	Services	Operations

2. Purpose:

The purpose of this report is to manage the ongoing requirements of the Ordinance(s), improving and creating new Standard Operating Procedures (SOPs), and ensuring payment to contracted SLBEs.

Team Matrix					
Name	Department	Title			
Christine Keefer	GCS	GCS Director			
Dr. John Thompson	Transportation	Director serving as an Advisor			
Erica Wade	OSBO	Manager of OSBO			
Michelle RosenthalOSBOBryant DavisOSBO/GCSCheryl CookOSBO		Business Development Coordinator			
		Asst. Director of GCS			
		Certification & Compliance Specialist			
Jennifer Wladischkin	Procurement	Manager of Procurement			
Yolanda Davis	Procurement	Contract Specialist			
VACANT Transportation		Assistant Director			
Alicia Aull	Transportation	Senior Accountant			
Nathaniel MillerTransportationContract & Budget Manager					

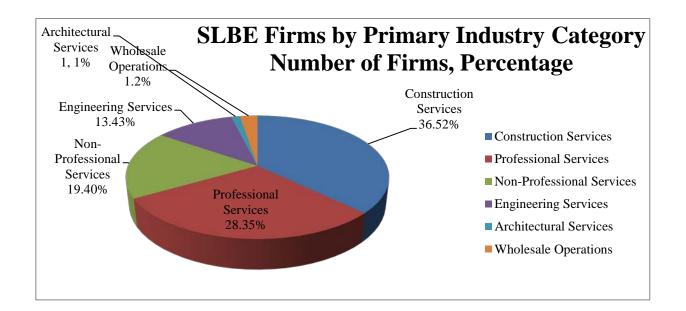
3. Office of the Small Business Opportunity Cross Functional Team

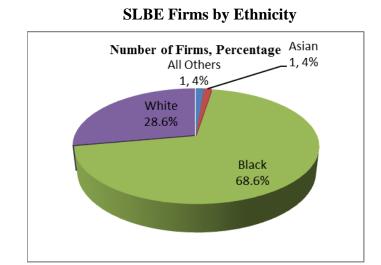
4. Goal Setting Committee (GSC)

Team Matrix				
Name Department		Title		
Erica Wade	OSBO	Manager of OSBO		
Ross TiltonPDTCor'deija HorneOSBO		Program Administrator		
		Program Coordinator		
Cheryl Cook OSBO		Certification & Compliance Specialist		
Jennifer Wladischkin	Procurement	Manager of Procurement		
Gerald Walker	PDT	Estimator		

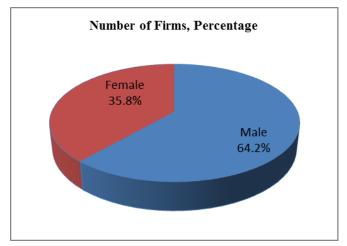
5. Analysis:

SLBE Certified Firm Status						
Number	9 ₆₃₃₄ 55 ₂		70 74 78 82 83 80 78 81			
0	Pending Certification (Not in Directory)	Renewing Certificaton (Less than 3 months)	Certified (Active Certification)			
11-May-18	9	0	70			
■ 14-Jun-18	6	0	74			
■ 16-Jul-18	3	2	78			
■ 17-Sep-18	3	22	82			
■ 9-Oct-18	4	21	83			
15-Nov-18	5	8	80			
■ 15-Jan-19	5	8	78			
■ 19-Feb-19	2	11	81			





SLBE Firms by Gender



Contract Participation: January 1, 2012-February 19, 2019*

180,000,000 160,000,000 140,000,000 120,000,000 100,000,000 80,000,000 60,000,000 40,000,000 20,000,000 20,000,000	Contract Participation				
0	Payments to SLBE Certified	Payments to Uncertified Firms	Total		
■ 13-Apr-18	35,724,810	93,230,229	128,955,039		
11-May-18	37,206,551	94,638,924	131,845,475		
■ 15-Jun-18	37,693,416	97,965,828	135,659,244		
■ 16-Jul-18	38,601,304	97,323,329	135,924,633		
■ 17-Sep-18	40,243,182	98,686,959	138,930,141		
9-Oct-18	40,729,387	101,826,234	142,555,621		
15-Nov-18	32,323,964	111,557,183	143,881,147		
■ 15-Jan-19	33,514,501	121,400,800	154,915,301		
■ 19-Feb-19	34,199,808	128,398,654	162,598,462		

* Payments to Uncertified Firms - Include Prime contractors PDT SLBE GOAL PARTICIPATION UPDATE 2018-2019

Project Name	Sheltered Market	SLBE Goal	DATE
2017 Dirt Roads Package H/I	No	4.05%	February 6, 2018
2017 Dirt Roads Package G	Yes	100%	February 22, 2018
2018 Resurfacing Project Package O	No	0%	March 2, 2018
Resurfacing Project Package P	No	0%	May 7, 2018
Sidewalk Package S-8	Yes	100%	April 19, 2018
Pedestrian Improvements at Intersections	No	12%	July 3, 2018
2018 Sidewalks – Koon Rd. & Farmview St.	Yes	100%	July 18, 2018
2016 PDT Sidewalks-Clemson Road	Yes	100%	October 2, 2018
2018 Richland County Dirt Roads Package I	No	5.95%	October 19, 2018
SERN NIP	No	17.3%	November 15, 2018
2018 Richland County Dirt Roads Project 7 Road Group	No	11%	December 31, 2018
OET Sidewalks – Polo Road 15	No	25%	January 17, 2019
Sidewalk Package S-11	No	22%	January 28, 2019

6. Department Outlook:

- i. Facilitating increase in County wide SLBE utilization in County wide contracts
 - OSBO staff is collaborating with RC Directors to identify current vendors to become certified SLBEs
- ii. Continued review of PDT SLBE Contractual Compliance
 - PDT SLBE Participation Update and Payment Invoices

• Business Development

- i. OSBO Website Highlights
- ii. Highlighted Articles
 - Firm's Featured Stories
 - DAD N Associates, LLC District 3
 - Brownstone Construction Group, LLC District 4
- iii. Attended weekly 1 Million Cups Columbia
- iv. Coordinated the Small Business Compliance and Legal Issues Workshop, January 24
 - 38 Registered, 44 Attended
- v. Coordinated and participated in the Small Business Certification Workshop, February 11
 63 Registered, 83 Attended
- vi. Attended Dirt Road Package Bid Opening, January 30

INTERNAL TECHNICAL WORKSHOPS	DATE
Contract Compliance Payment Reporting	Feb 8
Surveyor and Blue Print	Mar 28
Insurance and Bond Requirements	Apr 18
Relationship Between Prime & Subcontractor	May 16
(Bid -Awards)	
Dirt Roads, Clearing, storm drain, paving, grading	Jun 20
road, etc.	
Pavement (Striping and Signage)*	Jul 18
Improvement Projects (Sidewalks and	Aug 15
Bookkeeping)	
Hauling (Resurfacing)	Sep 19
Concrete & Masonry	Oct 17
Safety	Nov 21
Traffic Control	Dec 19

INTERNAL ADMINISTRATIVE WORKSHOPS	DATE
Understanding the Richland County Ordinance	Jan 17
Contract Compliance Payments	Feb 8
Small Business Compliance and Legal Issues	Mar 22
Cash Flow	Apr 10
Richland Renaissance for the Small Business	May 15
Owner	
Why Get Certified	June 20
Workman's Compensation and Insurance*	July 18
Marketing 101	Aug 13
Small Business License Requirement	Sep 19
Ordinance Review	Oct 17
Richland County Procurement Process 16	Nov 7
Funding Resources for Small Businesses	Dec 19

• Certification and Compliance

Projects Completed

vii. Attend Richland County Dirt Road I project Bid Opening

viii. Attended Pre-Bid workshop for SERN Project

ix. Assisted in hosting OSBO Legal Workshop

- x.Richland Library and OSBO hosted speakers from various governmental agencies to explain how and why small businesses should become certified. Business owners learned how to easily navigate the certification process and had an opportunity to discuss with the presenting agencies the benefits of becoming a certified vendor
- xi. Completed two (2) new certifications with two (2) new certification pending and eleven (11) recertification pending

xii.Reconciled multiple undocumented payments (time and month information is pulled)

- Number of payments due to prime, 25
- Number of payments due to subcontractors, 99

Program Coordinator

- Attended Richland County Dirt Road I project Bid Opening
- Attended Pre-Bid workshop for SERN Project
- Assisted in hosting OSBO Legal Workshop
- Moderator at the certifications workshop. Richland Library and OSBO hosted speakers from various governmental agencies to explain how and why small businesses should become certified.
- Assisted in increasing workshop attendee numbers
- Development of the 1st OSBO monthly newsletter
- Redesign of the OSBO Brochure

Transportation Department Update

Council Approvals

None

Pre-Construction Update

- <u>Procurement Items</u> Broad River Neighborhood and Dirt Road Package I (7 roads) Recommendation to Award will go to Transportation Ad Hoc on 2-26-19, bids for the Southeastern Neighborhood Improvement Project (SERN) were opened on 2-20-19. Dirt Road Package J (6 roads), a Resurfacing package, Polo Shared Use Path, and Harrison Sidewalk will be advertised in March, followed by the North Springs/Harrington Intersection. Atlas Road Widening and Greene Street 2 are tentatively scheduled to be advertised for construction in late May 2019.
- <u>Blythewood Widening Phase 1</u> The PDT is actively procuring Right of Way. 95% Complete plans were delivered from the OET on 1-11-19. PDT coordinating with Town of Winnsboro regarding their waterline relocation.
- <u>Bull/Elmwood Intersection</u> Right of Way acquisition is in process. 95% complete plans have been submitted to SCDOT. Coordination with business owners is ongoing.
- <u>Garners Ferry/Harmon, and Screaming Eagle Percival Intersections</u> 95% complete plans were submitted to SCDOT on August 23, 2018 for initial review. Right of Way Acquisition is complete.
- <u>Shop Road Widening</u> Right of Way Acquisition has been authorized to proceed by SCDOT. PDT has recommended changing eastern termini from S. Beltline to Mauney Drive since that section is already 5 lanes and would require Railroad coordination (total estimated cost greater than \$3 million).
- <u>Shop Road Extension Phase 2</u> Design work to include surveys and traffic counts continues.
- <u>Greene Street Phase 2</u> Design remains approximately 99% complete. Detailed design is being coordinated with the railroad and one drainage outfall location. Project critical items remain Railroad Agreements and County/City IGA.
- <u>Decker/Woodfield Neighborhood Plan</u> 95% complete plans for Chatsworth Connector and Faraway Sidewalks are under review by the PDT. Median and drive closures/consolidations being studied with public meeting in Summer/Fall 2019 planned.
- <u>Trenholm Acres/Newcastle Neighborhood Plan</u> Pending Council approval of Public Meeting Executive Summary, OET will begin final design studies.
- <u>Gills Creek Greenway</u> Phase 2 and 3 design continues.
- <u>Bikeways</u> Calhoun Road Diet to be presented to Transportation Ad Hoc on 2-26-19 followed by presentation to City Council. City has committed to maintenance of Sharrow marking on numerous roads, design likely to begin soon.

Construction Update

• <u>Clemson Road Widening</u> – Construction has begun.

- <u>North Main Street</u> Both the SCE&G and Joint Use utility duct banks are essentially complete. The waterline relocation and sewerline rehabilitation are also essentially complete. Contractor continues to raise the roadway profile from Anthony to railroad trestle.
- <u>Shop Road Extension Phase 1</u> The entire project is nearly complete. A tentative completion date is March 31, 2019.
- <u>3 Rivers Greenway</u> Installation of the concrete pathway is now 95% complete. The 900' section of elevated boardwalk in the vicinity of the rapids is 90% complete. Construction of a 30' bridge over the Mill Race abutment is scheduled to begin in the next few weeks. Work is progressing on the bathrooms, ranger station, and parking lot which is now paved.
- <u>Magnolia/Schoolhouse Sidewalks</u> Construction continues.
- <u>Dirt Road Packages G and H (9 roads)</u> Construction continues.
- <u>Koon Sidewalk</u> PDT coordinating with contractor to establish a Notice to Proceed to construction date.
- <u>Pelham/Tryon Sidewalks</u> Construction nearly complete and contractor is addressing final items.
- <u>Resurfacing Package O (39 roads)</u> Construction continues.
- <u>Resurfacing Package P (57 roads)</u> Construction continues.
- <u>Pedestrian Improvement Projects</u> Construction to begin in the next few weeks.
- <u>Candlewood NIP Phase 3</u> Construction to begin in the next few weeks.

Miscellaneous

- Public Meetings:
 - Smith/Rocky Branch A, B, C Greenways: February 13 and February 21, 2019
 - Lower Richland Boulevard Widening: February 28, 2019, 5:00-7:00, Sheriff's Substation at 2615 Lower Richland Blvd.
 - Broad River Corridor NIP: March 7, 2019, 5:00-7:00, Virginia Wingard Methodist Church, 1500 Broad River Road



February 12, 2019

To:	Transportation Penny Advisory Committee
From:	John Andoh, Executive Director/CEO
Subject:	Transportation Penny Activities at The COMET

On Fueburary 11, 2019, service changes were implemented as presented last month. The next set of service enhancements will take place in May 2019. These changes will address on time performance on various routes in the system, addition of service to Newberry, Batesburg-Leesville, Lexington, Sumter, minor revision to a few local routes and a revision to service in Blythewood.

The past month we applied for permits to install amenities at the following locations:

Shelters

- Stop 358, Bluff Windy WB
- Stop 467, Bluff Flamingo WB
- Stop 691, Decker O'Neil NB
- Stop 1238, Garners Ferry Brandon WB

Benches

- Stop 786, Decker Trenholm SB

We have a number of locations within SCDOT right of way where we are planning to install simme seats. At this time, our engineer is coordinating a meeting with SCDOT officials to ease some of the concerns they have expressed with this new amenity and to try to negotiate some sort of blanket permit that would allow us to install this without needing to apply for an individual permit for each location.

The Board of Directors will consider a plan to add up to 175 bus shelters throughout the service area in the next three to five years.

Staff continues to review the financial plan for The COMET and evaluate options for financial sustainability, since The COMET will exhaust all of its funding by 2031. Full Penny Tax collections will end in 2028 and the final receipt will occur in 2029, which is half to get to the final \$300,991,000. Review of the funding intergovernmental agreement will take place this fiscal year.

All jursidctions with The COMET bus service has some form of representation on The COMET Board of Directors. Blythewood will make an appointment later this month. Arcadia Lakes is the only jurisdiction In Richland County without bus service from The COMET.

For information regarding this staff report, please contact John Andoh, Executive Director/CEO at (803) 255-7087 or email john.andoh@catchthecomet.org.

Central Midlands Regional Transit Authority Condensed Statement of Financial Position Period Ended 12/31/18

	ctual PTD 2/31/2018		Actual YTD 12/31/2018	B	udget YTD FY 2019
Revenues:					
Passenger Fares/Revenue Contracts	181,084		1,312,347		1,400,500
Special (Advertising, Interest, Rental, Etc)	13,557		35,488		18,600
Admin/Misc	5,500		32,510		30,250
Local (The Penny)	1,537,925		8,829,743		9,028,647
State (SCDOT)	-		-		375,011
Federal	60,652		203,971		1,527,943
Total Revenue	\$ 1,798,719	\$	10,414,059	\$	12,380,950
Expenses:					
Contract Operator	1,180,975		7,053,203		8,222,972
Federal	8,716		276,754		1,919,697
Depreciation	240,068		1,434,523		1,300,000
Fuel	128,585		884,208		877,500
Salaries and Fringes	100,777		601,169		594,566
Professional Services	90,018		549,200		315,000
Utilities	12,978		65,382		74,000
Other Operating Expenses	 55,419		345,564		238,130
Total Expenses	\$ 1,817,537	\$	11,210,004	\$	13,541,865
Net Income (Loss) From Operations:	\$ (18,818)	\$	(795,945)	\$	(1,160,915)
Cash:					
Wells Fargo					
Petty Cash			172		
Operating Acct			2,841,014		
South Carolina Community Bank Operating Reserve Funds	0.100.604				
Capital Reserve Funds	2,182,634		1 962 226		
Local Gov't Investment Pool	 2,679,593		4,862,226		
Emergency Reserve	6,811,259				
Operating Reserve Funds	6,811,259 6,811,259		13,622,517		
Total Cash	 0,011,209	\$	21,325,930		
	:	•	, -,•		
Total Assets		\$	56,155,129		
Total Liabilities		\$	3,077,021		

Central Midlands Regional Transit Authority Balance Sheet As of December 31, 2018

Assets

icts		
Current Assets		
Petty Cash	172.45	
Cash: Operating (Wells Fargo)	2,841,014.14	
Cash: OPTUS Bank	2,182,633.87	
Cash: Payroll (Wells Fargo)	-	
CD: Capital Reserve Funding (OPTUS)	2,679,592.62	
Emergency Reserve Fund (LGIP)	6,811,258.68	
Operating Reserve Fund (LGIP)	6,811,258.68	
Accts Receivable: Local Gov't	142,400.73	
Accts Receivable: Ticket Sales	112,216.46	
Accts Receivable: Contract Services Revenue	24,627.21	
Accts Receivable - Deferred 1% Sales Tax	3,074,062.59	
Accts Receivable: 1% Sales Tax Est. Revenue	3,306,812.13	
Accts Receivable: Interest Revenue Earned	19,865.27	
Inventory	15,979.77	
Prepaid Insurance	86,923.61	
Prepaid Expenses	80,074.22	
Total Current Assets:		\$ 28,188,
ed Assets		
Land	1,772,521.78	
Building	14,244,042.99	
DART Vehicles	1,802,347.00	

8,892

Total Fixed Assets:	\$ 27,662,469
Accumulated Depr.: Land Improvements	(333.33)
Accumulated Depr.: Vehicles	(5,603,026.39)
Accumulated Depr.: Buildings	(5,822,237.31)
Accumulated Depr.: Equipment	(3,048,762.42)
Accumulated Depr.: Furniture & Fixtures	(145,306.35)
Furniture & Fixtures	222,902.50
Equipment	5,405,783.59
Automobiles	120,914.82
Buses	18,713,621.88
DART Vehicles	1,802,347.00
Building	14,244,042.99
Land	1,772,521.78

Deferred Outflows of Resources

Deferred Outflows on Pensions	303,767.88	
Total Deferred Outflows of Resources:		\$ 303,768
Total Assets		\$ 56,155,129

Central Midlands Regional Transit Authority Balance Sheet As of December 31, 2018

Liabilities

Current Liabilities		
Accounts Payable	1,353,951.90	
Salaries Payable	45,511.69	
State Health: Employee	(1,767.77)	
Dental: Employee	(20.58)	
Dental Plus: Employee	(349.66)	
Optional Life	(65.37)	
Dependent Life: Employee	2.25	
Supplemental LTD	(1.42)	
Optional Life Pretax	(40.20)	
State Tobacco Prem	20.00	
State Vision Plan	(86.53)	
MoneyPlus Admin: Employee	5.94	
Colonial Life Supplemental	(190.01)	
Supplemental Insurance - EE	(107.18)	
Accrued Annual Leave	37,698.23	
Total Current Liabilities		\$ 1,434,561
Deferred Inflows of Resources		
Deferred Inflows on Pensions	105,512.00	
Total Deferred Inflows of Resources		\$ 105,512
Non Current Liabilities		
Net Pension Liability	1,536,948.00	
Total Net Pension Liability:		\$ 1,536,948
Total Liabilities		\$ 3,077,021
Fund Balance		
Fund Balance	52,789,844.88	
Net Assets-Current Year	(795,944.85)	
Fund Balance: Restricted for Vehicle	224,808.00	
Prior Period Adjustment	77,858.75	
Prior Period Adjustment Grant #210	1,400,156.00	
Prior Period Adjustment Restricted Cash	(618,615.00)	
Total Fund Balance:		\$ 53,078,108
Total Liabilities & Fund Balance:		\$ 56,155,129

Central Midlands Regional Transit Authority Statement of Income vs Budget Period Ended December 31, 2018

Fiscal Year % complete = 50.00%

	Actual PTD 12/31/2018	Actual YTD	Budgeted YTD (\$) 12/31/2018	Variance (\$) Actual YTD vs Budget YTD	Annual Budgeted Amount	(\$) of Budget remaining Actual YTD vs Annual Budget	(%) of Budget Actual YTD vs Annual Budget
Revenue:							
Passenger Revenue	171,855.61	1,074,182.70	1,225,000.02	150,817.32	2,450,000	1,375,817.34	44%
Advertising Revenue	528.75	3,757.50	3,600.00	(157.50)	7,200	3,442.54	52%
In Kind Revenue (Transit Center)*	5,000.00	30,000.00	30,000.00	-	60,000	30,000.00	50%
Contracted Services Revenue	9,228.66	83,961.44	75,000.00	(8,961.44)	150,000	66,038.56	56%
Local Revenue - Lexington Cty	-	154,203.30	100,500.00	(53,703.30)	201,000	46,796.70	77%
Interest Income	12,228.60	29,380.15	15,000.00	(14,380.15)	30,000	619.85	98%
1% Sales Taxes Revenue Earned	1,537,925.00	8,829,743.00	9,028,646.52	198,903.52	18,057,293	9,227,550.00	49%
OPT/SMTF 5339	-	-	301,742.52	301,742.52	603,485	603,485.00	0%
OPT Rural Program 5311 Revenue	-	-	73,267.98	73,267.98	146,536	146,535.96	0%
Federal Revenue - Capital: Non Prev Maint	11,885.00	110,370.00	791,782.50	681,412.50	1,583,565	1,473,195.00	7%
Federal Revenue - Capital: Prev. Maint	45,888.00	83,745.00	730,000.02	646,255.02	1,460,000	1,376,255.08	6%
Federal Revenue - Salaried Positions	2,879.00	9,856.00	6,160.02	(3,695.98)	12,320	2,464.08	80%
Rental Income	800.00	2,350.00	-	(2,350.00)	-	(2,350.00)	0%
Gain(Loss) Sale of Asset	-	1,605.50	-	(1,605.50)	-	(1,605.50)	#DIV/0!
Miscellaneous Income	500.24	904.12	250.02	(654.10)	500	(404.08)	181%
Total Revenues:	\$ 1,798,718.86	\$ 10,414,058.71	\$ 12,380,949.60	1,966,890.89	24,761,899	\$ 14,347,840.53	42%

Expenses:							
Salaries (Staff/Intern) & Other Paid Wages	77,087.59	461,380.38	455,677.02	(5,703.36)	911,354	449,973.66	51%
Fringe Benefits	23,689.77	139,788.34	138,888.48	(899.86)	277,780	137,991.62	50%
Dues/Subscriptions/Memberships	-	28,072.00	15,000.00	(13,072.00)	30,000	1,928.00	94%
Employee Training	3,967.25	33,457.85	25,000.02	(8,457.83)	50,000	16,542.19	67%
Marketing/Advertising/Promotional Material	20,565.63	59,278.05	40,000.02	(19,278.03)	80,000	20,721.99	74%
Office Expense	773.04	5,736.68	6,000.00	263.32	12,000	6,263.32	48%
Postage & Shipping	303.00	3,948.24	1,500.00	(2,448.24)	3,000	(948.24)	132%
Printing	15,098.15	61,154.90	4,999.98	(56,154.92)	10,000	(51,154.94)	612%

Central Midlands Regional Transit Authority Statement of Income vs Budget Period Ended December 31, 2018

Fiscal Year % complete = 50.00%

	Actual PTD 12/31/2018	Actual YTD	Budgeted YTD (\$) 12/31/2018	Variance (\$) Actual YTD vs Budget YTD	Annual Budgeted Amount	(\$) of Budget remaining Actual YTD vs Annual Budget	(%) of Budget Actual YTD vs Annual Budget
Board/Committee	-	2,261.02	7,500.00	5,238.98	15,000	12,738.98	15%
Transit Academy	-	3,215.77	1,500.00	(1,715.77)	3,000	(215.77)	107%
Contractor-Fixed Route	989,363.41	5,978,992.68	6,224,043.00	245,050.32	12,448,086	6,469,093.32	48%
Contractor-DART	191,536.40	1,074,135.44	1,350,000.00	275,864.56	2,700,000	1,625,864.56	40%
Contractor-Spcl Svc/Svc Enhancements	75.00	75.00	648,928.98	648,853.98	1,297,858	1,297,782.96	0%
5311 Rural Expenses	-	-	42,469.50	42,469.50	84,939	84,939.00	0%
Propane	56,297.56	385,275.78	420,000.00	34,724.22	840,000	454,724.22	46%
Vehicle Fuel	72,287.61	498,932.53	457,500.00	(41,432.53)	915,000	416,067.47	55%
Insurance - Vehicle	6,416.11	37,301.64	22,500.00	(14,801.64)	45,000	7,698.36	83%
Insurance - Facility	1,282.85	7,167.30	7,279.98	112.68	14,560	7,392.66	49%
Insurance-Tort Liability	1,503.98	8,221.72	4,600.02	(3,621.70)	9,200	978.32	89%
Insurance-Officers & Directors	438.00	2,628.00	1,999.98	(628.02)	4,000	1,371.96	66%
Professional Contract Services	69,452.46	489,922.37	274,999.98	(214,922.39)	550,000	60,077.59	89%
Fare Collection Service & Supplies	1,460.19	9,237.32	34,999.98	25,762.66	70,000	60,762.64	13%
Tickets & Transfers	1,680.15	11,388.67	15,000.00	3,611.33	30,000	18,611.33	38%
Facility Renovations	-	1,400.00	-	(1,400.00)	-	(1,400.00)	#DIV/0!
Natural Gas	1,206.54	2,346.33	4,000.02	1,653.69	8,000	5,653.71	29%
Electric	8,761.11	47,210.44	61,000.02	13,789.58	122,000	74,789.60	39%
Water & Sewer	3,010.01	15,825.49	9,000.00	(6,825.49)	18,000	2,174.51	88%
Telecommunications	8,909.14	51,737.28	34,999.98	(16,737.30)	70,000	18,262.68	74%
Misc Fees: Fines, Taxes, etc.	2,362.94	11,255.75	6,000.00	(5,255.75)	12,000	744.25	94%
Banking Fees	2,050.51	9,536.80	10,000.02	463.22	20,000	10,463.24	48%
Payroll Processing Fees	169.50	973.70	1,249.98	276.28	2,500	1,526.26	39%
Furniture, Fixtures, & Equipment < \$5000	829.02	4,309.82	2,500.02	(1,809.80)	5,000	690.22	86%
Federal Expense: (PM)	(2,674.51)	295,144.05	912,499.98	617,355.93	1,825,000	1,529,855.91	16%
Federal Expense: Capital (Non PM)	13,761.17	(3,528.71)	964,728.00	968,256.71	1,929,456	1,932,984.71	0%
Office Equipment - Lease & Rental	805.00	5,250.00	5,500.02	250.02	11,000	5,750.04	48%
Transit Center Facility Expense Realized*	5,000.00	30,000.00	30,000.00	-	60,000	30,000.00	50%
Depreciation Expense	240,068.09	1,434,522.59	1,300,000.02	(134,522.57)	2,600,000	1,165,477.45	55%
Total Expenses:	\$ 1,817,536.67	\$ 11,210,003.56	\$ 13,541,865.00	2,331,861.44	27,083,733	15,873,729.44	41%
Net Income From Operations:	\$ (18,817.81)	\$ (795,944.85)	\$ (1,160,915.40)				

Central Midlands Regional Transit Authority Statement of Cash Flows For the Quarter Ending December 31, 2018

Cash Flow from Operating Activities

Change in net assets		\$ (795,944.85)
Adjustments to reconcile change in net assets to net cash provided:		
Depreciation		884,203.59
Changes in assets and liabilities:		
(Increase) Decrease in:		
Accounts receivable - Local Government	(126,446.70)	
Accounts receivable - Ticket Sales	(1,334.46)	
Accounts receivable - Contract Services	(25,738.51)	
Accounts receivable - Deferred 1% Sales Tax	(3,074,062.59)	
Accounts receivable - OPT Rural 5311	206,272.00	
Accounts receivable - OPT-SMTF 5339	527,836.00	
Accounts receivable - 1% Sales Tax Revenue	8,674,107.65	
Inventory	(961.33)	
Prepaid Insurance	(55,761.57)	
Prepaid Expenses	26,517.30	
Increase (Decrease) in:		
Accounts Payable	(1,690,086.70)	
SC Unemployment Tax Payable	(1,010.92)	
MoneyPlus Admin - EE	5.94	
Colonial Supplemental Insurance	27.88	
Supplemental Insurance - EE	(107.18)	
••	```´`´	4,459,256.81
Net Cash Provided by (used in) Operating Activities		\$ 4,547,515.55
Cash Flows from Investing Activities:		
Purchase of Fixed Assets (net)	189,891.49	
Net Cash Provided by (used in) Investing Activities	,	\$ 189,891.49
Cash Flows from Financing Activities:		
Proceeds from New Borrowings	0.00	
Net Cash Provided by (used in) Financing Activities		\$ -
Net Increase (Decrease) in Cash and Cash Equivalents:		\$ 4,737,407.04
Cash & Cash Equivalent at Begin of Year:		16,588,523.40
Cash & Cash Equivalent at End of Year:		\$ 21,325,930.44



DBE Compliance Invoice Review

Contractor: <u>Transdev Services, Inc.</u>

Transdev Invoice Period: 1/1/19 to 1/31/19

Committed DBEs:

DBE Firm	Description of Work Performed	Invoice Amount	Percentage Counted Towards DBE Goal	Amount Counted Towards DBE Goal
Alpha Business Essentials	Office Supplies	\$2,596.96* Payment Issued 1/4/19-2/4/19	60% (supplies)	\$1,558.18
Influence, LLC	Mystery Rider Program	\$3,000 Payment Issued 1/22/19	100%	\$3,000.00
Julietta Landscape Management	Landscaping	\$5,000.00 Payment Issued 1/18/19	100%	\$5,000.00
New Age Protection	Security	\$34,625.05 Payment Issued 1/18/19	100%	\$34,625.05
Capital Building Services	Janitorial	\$19,390.08 Payment Issued 1/9/19	100%	\$19,390.08
Transport Care Services	DART/Paratransit	\$195,199.89 Payment Issued 1/9/19-2/1/19	100%	\$195,199.89
Transport Care Services	Repair Parts	\$47,766.09 Payment Issued 1/4/19-1/18/19	60% (supplies)	\$28,659.65
Transport Care Services	Bus Detailing	\$0	100%	\$0.00
	Total amount counted towards Contract Goal for this invoice		\$287,432.85	
Total amount paid to committed DBEs as of January 2019 Invoice Period		\$12,081,673.48		
	Total invoices paid by The COMET as of January 2019 Invoice Period		\$47,235,827.52**	
Percentage towards Contract Goal for monthly invoices as of January 2019 Invoice Period		25.6%		

Note: *In the process of verifying an invoice submitted on January 11, 2019 that is dated 12/29/17 for \$121.05. **The total paid by The COMET reflects the actual payments to Transdev during receipt and review of Transdev's invoice for the January 2019 reporting period.

Reviewed by The COMET-Compliance & Civil Rights Officer: <u>Arlene Prince</u> Review Date: <u>2/6/19</u>